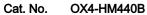
## Biotinylated Human OX40/TNFRSF4/CD134 Protein

activation.



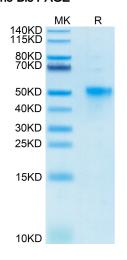


Description	
Source	Recombinant Biotinylated Human OX40/TNFRSF4/CD134 Protein is expressed from HEK293 with His tag and Avi tag at the C-Terminus.
	It contains Leu29-Ala216.
Accession	P43489
Molecular Weight	The protein has a predicted MW of 23.2 kDa. Due to glycosylation, the protein migrates to 50-55 kDa based on Tris-Bis PAGE result.
Endotoxin	Less than 1EU per μg by the LAL method.
Purity	> 95% as determined by Tris-Bis PAGE
	> 95% as determined by HPLC
Formulation and Storage	
Formulation	Lyophilized from 0.22µm filtered solution in PBS (pH 7.4). Normally 8% trehalose is added as protectant before lyophilization.
Reconstitution	Centrifuge the tube before opening. Reconstituting to a concentration more than 100 µg/ml is recommended. Dissolve the lyophilized protein in distilled water.
Storage	-20 to -80°C for 12 months as supplied from date of receipt80°C for 3-6 months after reconstitution. 2-8°C for 2-7 days after reconstitution. Recommend to aliquot the protein into smaller quantities for optimal storage. Please minimize freeze-thaw cycles.
Background	
	Tumor necrosis factor receptor superfamily, member 4 (TNFRSF4), also known as CD134 and OX40 receptor. OX40 is a secondary co-stimulatory immune checkpoint molecule, expressed after 24 to 72 hours following

activation; its ligand, OX40L, is also not expressed on resting antigen presenting cells, but is following their

# Assay Data

#### Tris-Bis PAGE



Biotinylated Human OX40 on Tris-Bis PAGE under reduced condition. The purity is greater than 95%.

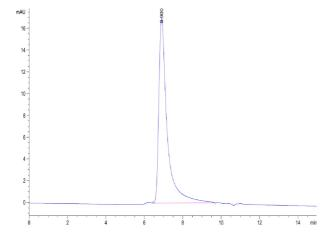
**SEC-HPLC** 

# Biotinylated Human OX40/TNFRSF4/CD134 Protein

Cat. No. OX4-HM440B



## **Assay Data**



The purity of Biotinylated Human OX40 is greater than 95% as determined by SEC HPLC.

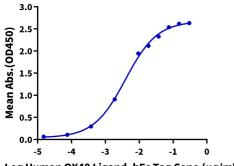
# KAGTUS

#### **Assay Data**

#### **ELISA Data**

#### Biotinylated Human OX40, His Tag ELISA

0.1μg Biotinylated Human OX40, His Tag Per Well



Log Human ΟΧ40 Ligand, hFc Tag Conc.(μg/ml)

Immobilized Biotinylated Human OX40, His Tag at  $1\mu g/ml$  (100 $\mu l/well$ ) on the streptavidin precoated plate ( $5\mu g/ml$ ). Dose response curve for Human OX40 Ligand, hFc Tag with the EC50 of 3.9ng/ml determined by ELISA.